

# DEVICE SPECIFICATION FOR PYROELECTRIC IR-DETECTOR

CUSTOMER : TYPE : LHI 778 PART-NO. : 3439 No. of samples :

Dual element detector, serial opposed format, two elements based on pyroceramic, FET in source follower configuration.

For EMI protection a capacitor is internally connected between Source and Ground and a resistor between FET and Drain pin.

This specification is provided by

# Perkin Elmer Optoelectronics GmbH & Co. KG, Wiesbaden.

It covers the complete technical data of a pyroelectric IR detector. In case of samples attached to this paper, these have been taken randomly from normal production output. All detectors have met the requirements of Perkin Elmer test-specifications and passed outgoing inspection.

# We kindly ask for approval with the return of a signed copy.

Checked:

Date: 05.08.11

Customer approval:

Date:

Detectortype : LHI 778	Partno.: 3439	Page: 1
Date of Issue: 30.07.02	Date of Rev.: 02.05.03	Of :5



# **Electrical Configuration:**

The sensing elements are connected to built-in FET in source follower circuit, connections "Drain-Source-Ground". It is recommended to use a load resistor of 47 k $\Omega$ .

### **Electrical data:**

Unless specified differently, all data refer to 25°C:

Responsivity:	min.: 3.3 kV/W	typ.: 4.2 kV/W

Responsivity is measured within spectral range 7 - 14  $\mu$ m as per fig. 3 at 1Hz.

Match: max.: 10 %

Electrical balance (match) is measured with same test set up as responsivity, both elements exposed to radiation. A percent value is calculated as

<u>100 x sm</u> s

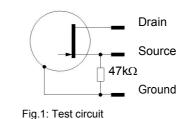
sm : signal (match)

s : signal of left or right element.

### **Noise:** max.: 50 μVpp typ.: 20 μVpp

After a 10 minute settling time, noise is monitored for the duration of 1500 sec. at a temperature of 25°C, shut from infrared energy, electrical bandwidth of 0.4 to 10Hz.

Operating voltage:	V <sub>DD</sub> = 2-12 V	
Source voltage:	V <sub>S</sub> = 0.2-1.55 V	
Drain-source voltage:	V <sub>DS</sub> = min 0.5 V	



# Typical Responsivity vs. Frequency

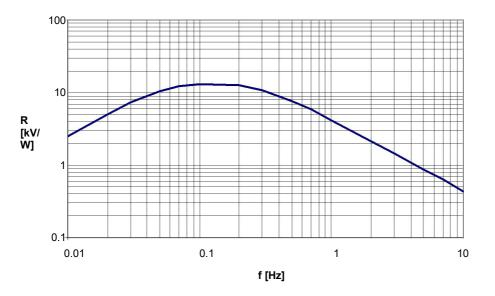


Fig.2: Frequency response

Detectortype : LHI 778	Partno.: 3439	Page: 2
Date of Issue: 30.07.02	Date of Rev.: 02.05.03	Of :5



### Sample data

The samples attached to this specification have been randomly selected. Test equipment as per fig. 3 and fig.4.

	Tab.1	: Sample data		-
Sample no.	RA [kV/W]	R <sub>B</sub> [kV/W]	Match [kV/W]	Offset [V]
1				
2				
3				
4				
5				
6				
7				
8				
9				
10				

# Test Set up

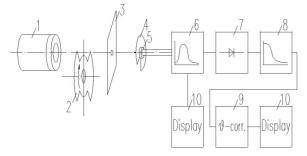
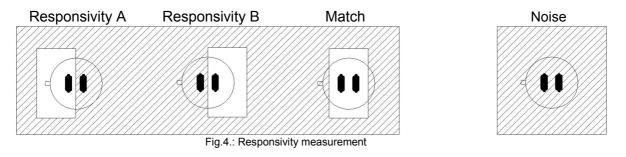


Fig.3: Test Set – up

- 1: Black Body Radiator 373K = 100°C
- 2: 1 Hz Chopper
- 3: Aperture
- 4: Cover plate
- 5: Detector
- 6: Bandpass filter 1 Hz 7: Rectifier
- 8: Lowpass filter
- 9: Temperature compensation
- 10: Display



### **Spectral range:**

The spectral range of the detector is determined by filter built in (window).

Substrate:	Silicon, multilayer coated		
Cut – on:	5.5 ± 0.3 μm		
Transmission:	T > 77% average between 7 $\mu m$ and 14 $\mu m$		
Blocking:	T < 0.1% for $\lambda$ < 5 $\mu$ m		

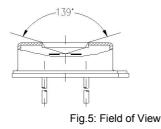
Detectortype : LHI 778	Partno.: 3439	Page:	3
Date of Issue: 30.07.02	Date of Rev.: 02.05.03	Of	:5



# **Configuration:**

Housing:	TO- 5 metal housing with infrared transparent window
Element size:	2 x 1 mm <sup>2</sup> , spacing 1 mm, see also drawing: 2/71064
Connections:	Refer to drawing: 2/71064

Field of View



# Operating temperature: -40°C to +85°C

The electrical parameters may vary from specified values accordance with their temperature dependence.

### Storage temperature: -40°C to +85°C

Avoid storage under high humid environment.

### Microphonic noise: max: 30 µVrms /g

**Perkin Elmer** IR-detectors covered herein have passed qualification test for microphonic noise in x-y-z axis, exciting frequencies from 5Hz to 2kHz.

### Humidity:

The IR-detector shall not increase noise or decrease responsivity when exposed to 95% r.H. at 30°C. Operation below dew point might effect performance.

### Hermetic seal:

This IR-detector is sealed to pass a He-leakage test with maximum leak rate of 10<sup>-8</sup> mbarl·s<sup>-1</sup>.

### **Quality:**

**Perkin Elmer** is a ISO 9001 certified manufacturer with established SPC and TQM. Detector out- going inspections include the parameters Responsivity, Match, Offset, Noise, Gross leak (Mil Std 883 method 1014C1) on 100%. Individual data are not stored, statistical details can be disclosed on request.

### Handling:

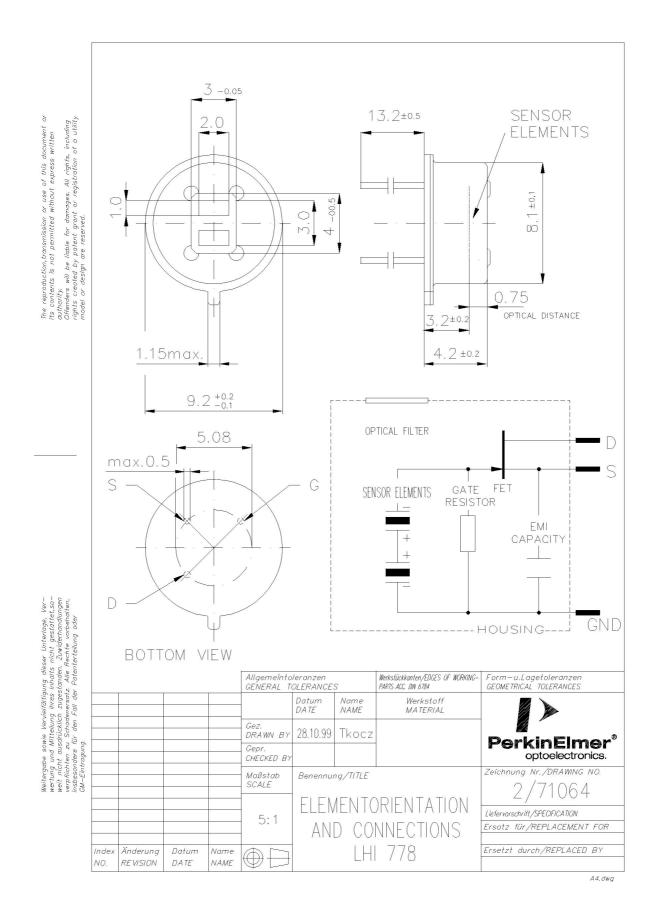
Electrostatic charges may destroy the detector. We recommend to apply precautions necessary for ESD devices to avoid damages. Do not apply physical force to detector leads. Do not expose detector to aggressive detergents such as freon, trichlorethylene, etc.

# Solder conditions:

Hand soldering and standard wave soldering process may be applied. Avoid heat exposure to the top and the window of the detector. Reflow soldering is not recommended.

Detectortype : LHI 778	Partno.: 3439	Page: 4
Date of Issue: 30.07.02	Date of Rev.: 02.05.03	Of :5





Detectortype : LHI 778	Partno.: 3439	Page:	5
Date of Issue: 30.07.02	Date of Rev.: 02.05.03	Of	:5